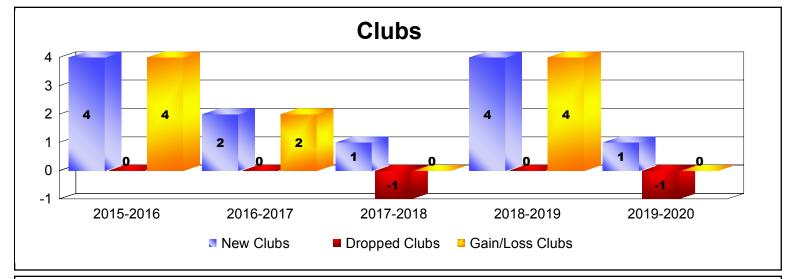
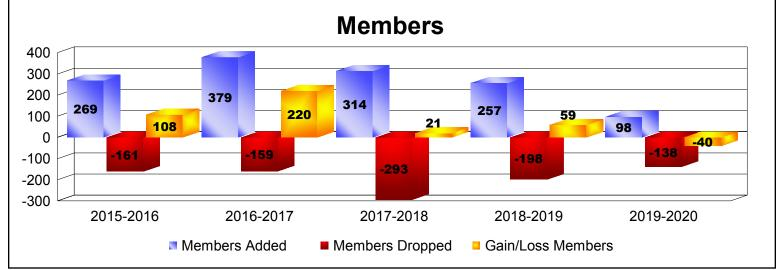
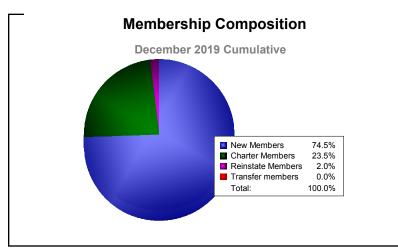
District R 1

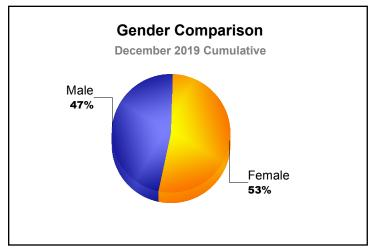
As of December 2019 Cumulative

Year	New Clubs	Dropped Clubs	Gain/ Loss Clubs	New Members	Charter Members	Reinstate Members	Transfer Members	Total Member Added	Total Members Dropped	Gain/ Loss Members
2015-2016	4	0	4	161	104	2	2	269	-161	108
2016-2017	2	0	2	304	68	5	2	379	-159	220
2017-2018	1	-1	0	265	43	6	0	314	-293	21
2018-2019	4	0	4	116	129	11	1	257	-198	59
2019-2020	1	-1	0	73	23	2	0	98	-138	-40
Average	2	0	2	184	73	5	1	263	-190	74









MBR0065 Page 1 of 1 1/6/2020 4:32:13AM